

European Network of Transmission System Operators for Electricity

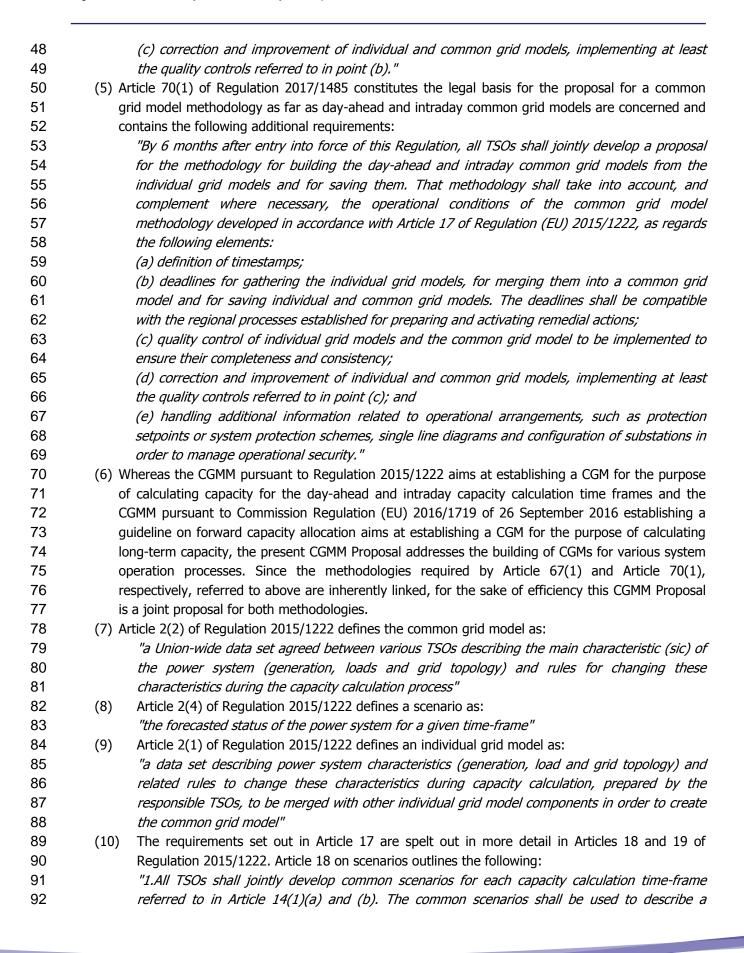
All TSOs' proposal for a common grid model methodology in accordance with Articles 67(1) and 70(1) of Commission Regulation (EU) 2017/1485 of 02 August 2017 establishing a guideline on electricity transmission system operation

12 February 2018

1 2



3		
4	TSOs, ta	king into account the following:
5		
6 7		Whereas
8 9 10	(1)	This document is a common proposal developed by all Transmission System Operators (hereafter referred to as "TSOs") regarding the development of a proposal for a common grid model methodology (hereafter referred to as "CGMM").
11 12 13 14 15 16 17 18 19 20 21	(2)	This proposal (hereafter referred to as the "CGMM Proposal") takes into account the general principles and goals set in Commission Regulation (EU) 2017/1485 of 02 August 2017 establishing a guideline on electricity transmission system operation (hereafter referred to as "Regulation 2017/1485") as well as Regulation (EC) No 714/2009 of the European Parliament and of the Council of 13 July 2009 on conditions for access to the network for cross-border exchanges in electricity (hereafter referred to as "Regulation (EC) No 714/2009"). The goal of Regulation 2017/1485 is to lay down detailed guidelines on requirements and principles concerning system operation with the aim of ensuring the safe operation of the interconnected system. To facilitate this aim, it is necessary for all TSOs to use a common grid model. A common grid model can only be created on the basis of a common methodology for building such a model.
22 23 24 25 26 27 28 29 30 31 32 33 34	(3)	 Article 17 of Commission Regulation (EU) 2015/1222 of 24 July 2015 establishing a guideline on capacity allocation and congestion management (hereafter referred to as "Regulation 2015/1222") is referred to in Article 67(1) and Article 70(1) of Regulation 2017/1485 and defines several specific requirements that the CGMM Proposal should take into account: <i>"1. By 10 months after the entering into force of this Regulation all TSOs shall jointly develop a proposal for a common grid model methodology. The proposal shall be subject to consultation in accordance with Article 12.</i> <i>2. The common grid model methodology shall enable a common grid model to be established. It shall contain at least the following items:</i> (a) a definition of scenarios in accordance with Article 18; (b) a definition of individual grid models in accordance with Article 19; (c) a description of the process for merging individual grid models to form the common grid model."
35 36 37 38 39 40 41 42 43 44 45 46 47	(4)	 Article 67(1) of Regulation 2017/1485 constitutes the legal basis for the proposal for a common grid model methodology as far as year-ahead common grid models are concerned and sets out several additional requirements: "By 6 months after entry into force of this Regulation, all TSOs shall jointly develop a proposal for the methodology for building the year-ahead common grid models from the individual grid models established in accordance with Article 66(1) and for saving them. The methodology shall take into account, and complement where necessary, the operational conditions of the common grid model methodology developed in accordance with Article 17 of Regulation (EU) 2015/1222 and Article 18 of Regulation (EU) 2016/1719, as regards the following elements: (a) deadlines for gathering the year-ahead individual grid models, for merging them into a common grid model and for saving the individual and common grid models; (b) quality control of the individual and common grid models to be implemented in order to ensure their completeness and consistency; and



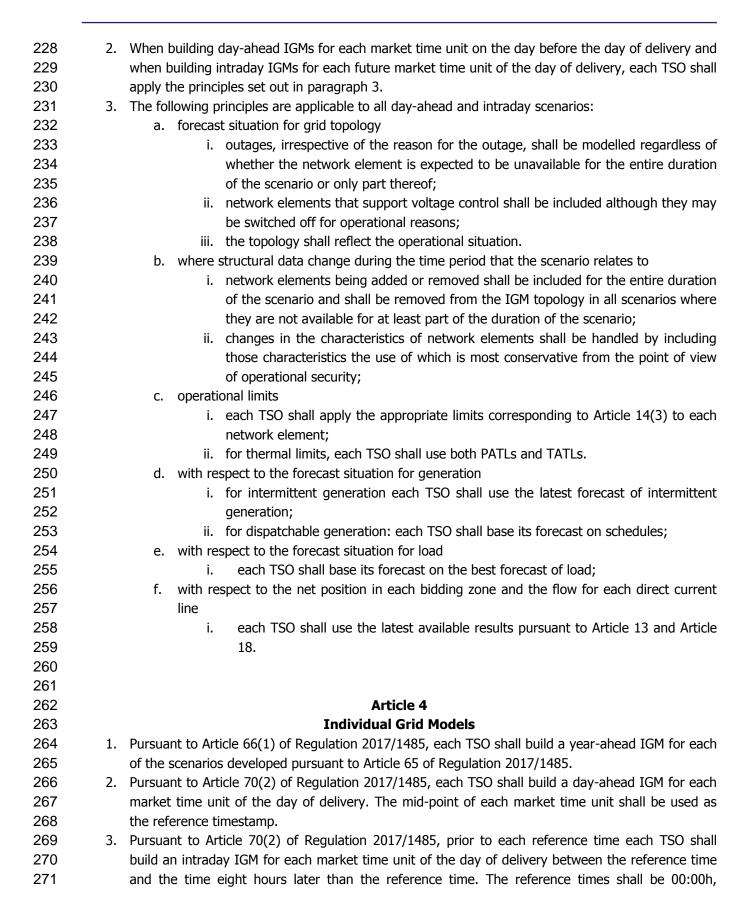


93 specific forecast situation for generation, load and grid topology for the transmission system in 94 the common grid model. 95 2.One scenario per market time unit shall be developed both for the day-ahead and the 96 intraday capacity calculation time-frames. 97 3.For each scenario, all TSOs shall jointly draw up common rules for determining the net 98 position in each bidding zone and the flow for each direct current line. These common rules 99 shall be based on the best forecast of the net position for each bidding zone and on the best 100 forecast of the flows on each direct current line for each scenario and shall include the overall 101 balance between load and generation for the transmission system in the Union. There shall be 102 no undue discrimination between internal and cross-zonal exchanges when defining scenarios, 103 in line with point 1.7 of Annex I to Regulation (EC) No 714/2009." 104 1.7 of Annex I to Regulation (EC) No 714/2009 outlines the following: 105 "When defining appropriate network areas in and between which congestion management is to 106 apply, TSOs shall be quided by the principles of cost-effectiveness and minimisation of negative 107 impacts on the internal market in electricity. Specifically, TSOs shall not limit interconnection 108 capacity in order to solve congestion inside their own control area, save for the abovementioned 109 reasons and reasons of operational security. If such a situation occurs, this shall be described 110 and transparently presented by the TSOs to all the system users. Such a situation shall be 111 tolerated only until a long-term solution is found. The methodology and projects for achieving 112 the long-term solution shall be described and transparently presented by the TSOs to all the 113 system users." 114 (11) Article 19 of Regulation 2015/1222 sets out more specific requirements with respect to 115 individual grid models, the basic building blocks of the common grid model: 116 "1.For each bidding zone and for each scenario: 117 (a) all TSOs in the bidding zone shall jointly provide a single individual grid model which 118 complies with Article 18(3); or 119 (b) each TSO in the bidding zone shall provide an individual grid model for its control area, 120 including interconnections, provided that the sum of net positions in the control areas, including 121 interconnections, covering the bidding zone complies with Article 18(3). 122 2.Each individual grid model shall represent the best possible forecast of transmission system 123 conditions for each scenario specified by the TSO(s) at the time when the individual grid model 124 is created. 125 3.Individual grid models shall cover all network elements of the transmission system that are 126 used in regional operational security analysis for the concerned time-frame. 127 4.All TSOs shall harmonise to the maximum possible extent the way in which individual grid 128 models are built. 129 5.Each TSO shall provide all necessary data in the individual grid model to allow active and 130 reactive power flow and voltage analyses in steady state. 131 6.Where appropriate, and upon agreement between all TSOs within a capacity calculation 132 region, each TSO in that capacity calculation region shall exchange data between each other to 133 enable voltage and dynamic stability analyses." 134 (12) Article 79(5) of Regulation 2017/1485 sets out the following requirement with respect to 135 regional security coordinators: 136 " In accordance with the methodologies referred to in Articles 67(1) and 70(1), and in 137 accordance with Article 28 of Regulation (EU) 2015/1222, a regional security coordinator shall



138		be appointed by all TSOs to build the common grid model for each time-frame and store it on
139		the ENTSO for Electricity operational planning data environment."
140	(13)	Article 6(6) of Regulation 2017/1485 sets out two further obligations:
141		"The proposal for terms and conditions or methodologies shall include a proposed timescale for
142		their implementation and a description of their expected impact on the objectives of this
143		Regulation."
144		The expected impact on the objectives is presented below (points (13) to (18) of this Whereas
145		Section).
146	(14)	The CGMM Proposal contributes to and does not in any way hamper the achievement of the
147		objectives of Article 4(1) of Regulation 2017/1485. In particular, the CGMM Proposal serves the
148		objective of determining common operational security requirements and principles by
149		prescribing a common methodology for the preparation of individual grid models to be merged
150		into the common pan-European grid model.
151	(15)	In accordance with Article 4(b) of Regulation 2017/1485, and taking into account the additional
152		methodologies to be developed under Regulation 2017/1485, the creation of the common grid
153		model and use thereof in operational planning will contribute to determining common
154		interconnected system operational planning principles by ensuring a common methodology for
155		the preparation of individual grid models to be merged into the common pan-European grid
156		model.
157	(16)	By having a common grid model prepared on the basis of a common, binding methodology, the
158		CGMM Proposal will ensure that the objective of contributing to the efficient operation and
159		development of the electricity transmission system and electricity sector in the Union is met
160		insofar as the creation of a common grid model is based on a binding methodology that has
161 162		been subject to stakeholder consultation in accordance with Regulation 2017/1485 and that will
163	(17)	be approved by regulatory authorities prior to application in the Union. The CGM Methodology ensures and enhances the transparency and reliability of information on
164	(17)	transmission system operation by providing for monitoring of quality indicators and publishing
165		the indicators and the results of the monitoring.
166	(18)	The CGMM Proposal also contributes to the objective of ensuring the conditions for maintaining
167	(10)	operational security throughout the Union (Article $4(1)(d)$ of Regulation 2017/1485) through the
168		provision of a common grid model on the basis of a common methodology specifying inputs for
169		the preparation of individual grid models to be merged into the common pan-European grid
170		model.
171	(19)	Finally, the CGMM Proposal will promote the coordination of system operation and operational
172		planning by virtue of providing for the establishment of a common model of the pan-European
173		grid that will be used in a coordinated manner throughout the Union (Article 4(1)(f) of
174		Regulation 2017/1485).
175	(20)	In conclusion, the CGMM Proposal contributes to the general objectives of Regulation
176		2017/1485 to the benefit of all TSOs, NEMOs, the Agency, regulatory authorities and market
177		participants.
178		
179	SUBMIT 1	THE FOLLOWING CGMM PROPOSAL TO ALL REGULATORY AUTHORITIES:
180		
181		
182		

183	
184	Article 1
185	Subject matter and scope
186	1. The common grid model methodology described in this proposal is the common proposal of all
187	TSOs in accordance with Article 67(1) and Article 70(1) of Regulation 2017/1485.
188	2. This methodology shall apply to all TSOs in the area referred to in Article 2(2) of Regulation
189	2017/1485.
190	3. TSOs from jurisdictions outside the area referred to in Article 2(2) of Regulation 2017/1485 may
191	provide their IGM, allow it to be merged into the CGM, and join the CGM process on a voluntary
192	basis, provided that
193	a. for them to do so is technically feasible and compatible with the requirements of
193	Regulation 2017/1485;
194	b. they agree that they shall have the same rights and responsibilities with respect to the
195	
190	CGM process as the TSOs referred to in paragraph 1; in particular, they shall accept that
197	this methodology applies to the relevant parties in their control area as well; c. they accept any other conditions related to the voluntary nature of their participation in the
198	, , , , , , , , , , , , , , , , , , , ,
200	CGM process that the TSOs referred to in paragraph 1 may set;
	d. the TSOs referred to in paragraph 1 have concluded an agreement governing the terms of
201 202	the voluntary participation with the TSOs referred to in this paragraph;
	e. once TSOs participating in the CGM process on a voluntary basis have demonstrated
203	objective compliance with the requirements set out in (a), (b), (c), and (d), the TSOs
204	referred to in paragraph 1, after checking that the criteria in (a), (b), (c), and (d) are met,
205	have approved an application from the TSO wishing to join the CGM process in accordance
206	with the procedure set out in Article 5(3) of Regulation 2017/1485.
207	4. The TSOs referred to in paragraph 1 shall monitor that TSOs participating in the CGM process on a
208	voluntary basis pursuant to paragraph 3 respect their obligations. If a TSO participating in the CGM
209	process pursuant to paragraph 3 does not respect its essential obligations in a way that
210	significantly endangers the implementation and operation of Regulation 2017/1485, the TSOs
211	referred to in paragraph 1 shall terminate that TSO's voluntary participation in the CGM process in
212	accordance with the procedure set out in Article 5(3) of Regulation 2017/1485.
213	
214	
215	Article 2
216	Definitions and interpretation
217	For the purposes of this proposal, the terms used shall have the meaning of the definitions included in
218	Article 3 of Regulation 2017/1485 and the other items of legislation referenced therein as well as Article 2
219	of the Common Grid Model Methodology pursuant to Article 17 of Regulation 2015/1222.
220	
221	
222	Article 3
223	Scenarios
224	1. When building year-ahead IGMs pursuant to Article 66 of Regulation 2017/1485, each TSO shall
225	build a year-ahead IGM for each of the scenarios developed pursuant to Article 65 of Regulation
226	2017/1485 as well as any additional scenarios defined pursuant to the common grid model
227	methodology developed in accordance with Article 18 of Regulation (EU) 2016/1719.

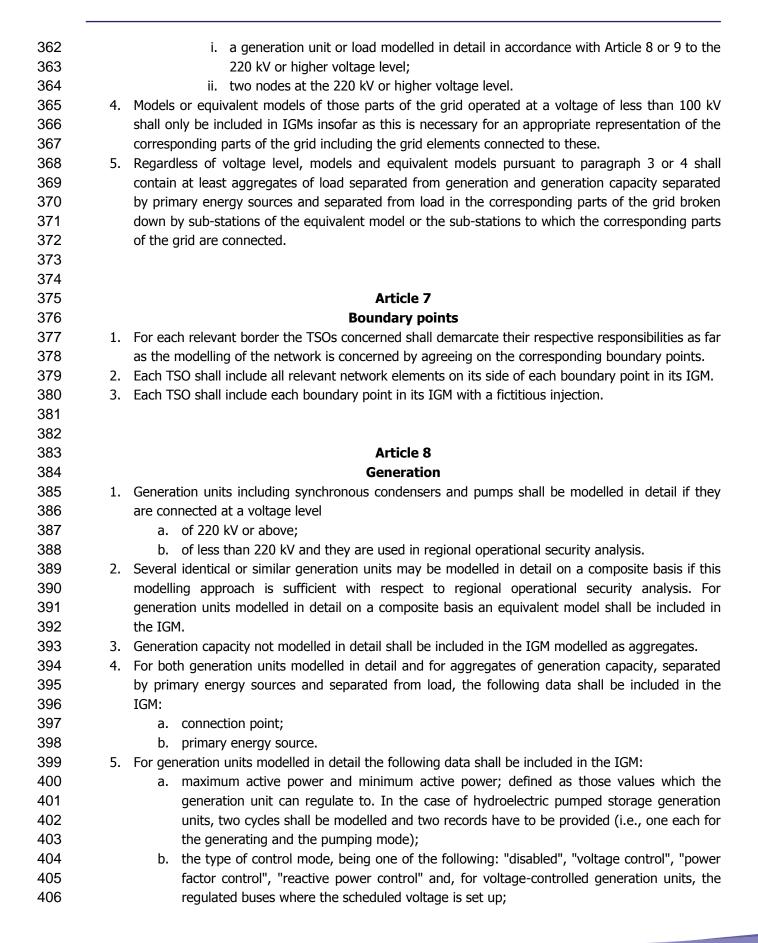




h capacity
of delivery
the time T
ntly define
Regulation
narket time
n TSO shall
in Articles
rticle 3;
escribed in
- Electricity
nd the flow
Irrent lines
el, can be
consistent
naged in a
ne general
Regulation
5
elements;
,
ed reactive
epeat step
it available
al planning
specified in



317	7.	Each TSO shall respect the requirements set out in Article 22. All times stated in this CGMM
318		Proposal refer to market time as defined in Article 2(15) of Regulation 2015/1222.
319		
320		
321		Article 5
322		Data to be included in IGMs
323	1.	IGMs shall contain the elements of the 220 kV and higher voltage transmission systems, including
324		HVDC systems. Elements of the transmission system with voltage below 220kV shall be included if
325		these have significant impact on the TSO's transmission system. At a minimum, this requires
326		including the elements of the high-voltage network insofar as these are used in regional
327		operational security analysis for the concerned time-frame as well as all additional grid elements
328		which it is necessary to include for an appropriate representation of the corresponding parts of the
329		grid including the grid elements connected to these.
330	2	A unique identifier shall be provided for each network element included.
331		Where this methodology refers to a breakdown by primary energy sources, a breakdown into
332	5.	primary energy sources consistent with those used by the central information transparency
333		platform pursuant to Regulation 543/2013 is required.
334	4.	
335		instead.
336		
337		
338		Article 6
339		Grid elements
340	1	The grid elements described in paragraph 2 of this Article shall be included in each IGM regardless
341	1.	of whether these are operated by the TSO or a DSO (including CDSO) if these grid elements are of
342		a voltage level
343		a. of 220 kV or above;
344		b. of less than 220 kV and the grid elements of which are used in regional operational
345		security analysis.
346	2.	The relevant grid elements and the data to be provided for these are
347	21	a. sub-stations: voltage levels, busbar sections and if applicable to the modelling approach
348		used by the TSO switching devices, to include switching device identifier and switching
349		device type, comprising either breaker, isolator or load break switch;
350		b. lines or cables: electrical characteristics, the sub-stations to which these are connected;
351		c. power transformers including phase-shifting power transformers: electrical characteristics,
352		the sub-stations to which these are connected, the type of tap changer, and type of
353		regulation, where applicable;
354		d. power compensation devices and flexible AC transmission systems (FACTS): type, electrical
355		characteristics, and type of regulation where applicable.
356	3.	A model or an equivalent model of those parts of the grid operated at a voltage of less than 220 kV
357		shall be included in the IGM regardless of whether these parts of the grid are operated by the TSO
358		or a DSO (including CDSO) if
359		a. these parts of the grid have elements which are used in regional operational security
360		analysis, or
361		b. the relevant grid elements in those parts of the grid are connecting





407 408 409 410 411 412 413 414 415 416 417 418	6.	 c. maximum and minimum values of reactive power when the minimum and maximum active power is delivered as well as, if this is required for regional operational security analysis, the associated capability curve; d. the auxiliary load of the generation unit representing the internal demand of the generation unit shall be modelled as a non-conforming load at the connection point of the generation unit if this is required for regional operational security analysis. For generation units modelled as aggregates the following data shall be included in the IGM: a. aggregates of generation capacity separated by primary energy sources and separated from load in the corresponding parts of the grid broken down by sub-stations of the equivalent model or the sub-stations to which the corresponding parts of the grid are connected.
419		
420		Article 9
421		Load
422	1.	Loads shall be modelled in detail if they are connected at a voltage level
423		a. of 220 kV or above;
424	_	b. of less than 220 kV and they are used in regional operational security analysis.
425	2.	Several identical or similar loads may be modelled in detail on a composite basis if this modelling
426		approach is sufficient with respect to regional operational security analysis. For loads modelled in
427	2	detail on a composite basis an equivalent model shall be included in the IGM.
428		Loads not modelled in detail shall be included in the IGM modelled as aggregates.
429	4.	For both loads modelled in detail and for aggregates of loads separated from generation the
430 431		following data shall be included in the IGM:
431 432		 a. connection point; b. power factor or reactive power;
432 433		b. power factor or reactive power; c. conforming flag (where the value "true" means that the active and reactive power
433 434		consumption of the load shall be scaled when scaling the overall load).
435	5	For loads modelled as aggregates the following data shall be included in the IGM:
436	5.	a. aggregates of loads (separated from generation) in the corresponding parts of the grid
437		broken down by sub-stations of the equivalent model or the sub-stations to which the
438		corresponding parts of the grid are connected.
439		
440		
441		Article 10
442		HVDC links
443	1.	HVDC links shall be modelled regardless of whether these are located entirely within a single
444		bidding zone or they connect two bidding zones.
445	2.	The TSO within whose bidding zone(s) the HVDC link is located or the TSOs whose bidding zones
446		are connected by the HVDC link shall decide on the degree of detail with which the HVDC link is to
447		be modelled. They shall base their decision on the functions for which the HVDC link is to be used.
448		By default an HVDC link shall be modelled in detail and the AC/DC part of the HVDC link shall be
449		exchanged by the TSOs concerned unless the functions that it is used for do not require this.
450	3.	For both HVDC links modelled in detail and for those modelled in a simplified manner, the following
451		data shall be included:

450		
452		a. connection points.
453	4.	For cross-zonal HVDC links modelled in detail, the TSOs concerned shall agree on which of them is
454		to provide the detailed model by either including it in its IGM or by making it available separately.
455		In the case of HVDC links that connect the CGM area with a bidding zone that is not part of the
456		CGM area, the TSO that is within the CGM area shall include the detailed model in its IGM. Detailed
457		models of HVDC links shall include
458		a. electrical characteristics;
459		b. type and characteristics of supported control modes.
460	5.	HVDC links modelled in a simplified manner shall be represented by equivalent injections at the
461		connection points.
462	6.	In the case of HVDC links that connect the CGM area with a bidding zone that is not part of the
463		CGM area, the TSO that is within the CGM area shall endeavour to conclude an agreement with the
464		owners of HVDC links not bound by this methodology with the aim of ensuring their cooperation in
465		meeting the requirements set out in this Article.
466		
467		
468		Article 11
469		Modelling of adjacent grids
470	1.	
471	2.	
472	2. 3.	
472	5.	
		of the adjacent grids in its IGM.
474		
475		
475 476		Article 12
475 476 477		Topology
475 476 477 478	1.	Topology When building its IGM, each TSO shall ensure that
475 476 477 478 479	1.	Topology When building its IGM, each TSO shall ensure that a. the IGM indicates the switched state, either open or closed, of all modelled switching
475 476 477 478 479 480	1.	Topology When building its IGM, each TSO shall ensure that a. the IGM indicates the switched state, either open or closed, of all modelled switching devices;
475 476 477 478 479 480 481	1.	Topology When building its IGM, each TSO shall ensure that a. the IGM indicates the switched state, either open or closed, of all modelled switching devices; b. the IGM indicates the tap position of all modelled power transformers with tap changers
475 476 477 478 479 480 481 482	1.	Topology When building its IGM, each TSO shall ensure that a. the IGM indicates the switched state, either open or closed, of all modelled switching devices; b. the IGM indicates the tap position of all modelled power transformers with tap changers including phase-shifting transformers;
475 476 477 478 479 480 481 482 483	1.	Topology When building its IGM, each TSO shall ensure that a. the IGM indicates the switched state, either open or closed, of all modelled switching devices; b. the IGM indicates the tap position of all modelled power transformers with tap changers including phase-shifting transformers; c. the topology of the IGM reflects the planned or forced unavailability of modelled items of
475 476 477 478 479 480 481 482 483 484	1.	Topology When building its IGM, each TSO shall ensure that a. the IGM indicates the switched state, either open or closed, of all modelled switching devices; b. the IGM indicates the tap position of all modelled power transformers with tap changers including phase-shifting transformers;
475 476 477 478 479 480 481 482 483 484 485	1.	 Topology When building its IGM, each TSO shall ensure that a. the IGM indicates the switched state, either open or closed, of all modelled switching devices; b. the IGM indicates the tap position of all modelled power transformers with tap changers including phase-shifting transformers; c. the topology of the IGM reflects the planned or forced unavailability of modelled items of equipment that are known to be unavailable in line with the scenarios described in Article 3;
475 476 477 478 479 480 481 482 483 484	1.	 Topology When building its IGM, each TSO shall ensure that a. the IGM indicates the switched state, either open or closed, of all modelled switching devices; b. the IGM indicates the tap position of all modelled power transformers with tap changers including phase-shifting transformers; c. the topology of the IGM reflects the planned or forced unavailability of modelled items of equipment that are known to be unavailable in line with the scenarios described in Article
475 476 477 478 479 480 481 482 483 484 485	1.	 Topology When building its IGM, each TSO shall ensure that a. the IGM indicates the switched state, either open or closed, of all modelled switching devices; b. the IGM indicates the tap position of all modelled power transformers with tap changers including phase-shifting transformers; c. the topology of the IGM reflects the planned or forced unavailability of modelled items of equipment that are known to be unavailable in line with the scenarios described in Article 3;
475 476 477 478 479 480 481 482 483 484 485 486	1.	 Topology When building its IGM, each TSO shall ensure that a. the IGM indicates the switched state, either open or closed, of all modelled switching devices; b. the IGM indicates the tap position of all modelled power transformers with tap changers including phase-shifting transformers; c. the topology of the IGM reflects the planned or forced unavailability of modelled items of equipment that are known to be unavailable in line with the scenarios described in Article 3; d. the topology of the IGM is updated to reflect remedial actions decided on the basis of the
475 476 477 478 479 480 481 482 483 484 485 486 487	1.	 Topology When building its IGM, each TSO shall ensure that a. the IGM indicates the switched state, either open or closed, of all modelled switching devices; b. the IGM indicates the tap position of all modelled power transformers with tap changers including phase-shifting transformers; c. the topology of the IGM reflects the planned or forced unavailability of modelled items of equipment that are known to be unavailable in line with the scenarios described in Article 3; d. the topology of the IGM is updated to reflect remedial actions decided on the basis of the methodologies pursuant to Article 76(1)(b) of Regulation 2017/1485 as well as other
475 476 477 478 479 480 481 482 483 484 485 486 487 488	1.	 Topology When building its IGM, each TSO shall ensure that a. the IGM indicates the switched state, either open or closed, of all modelled switching devices; b. the IGM indicates the tap position of all modelled power transformers with tap changers including phase-shifting transformers; c. the topology of the IGM reflects the planned or forced unavailability of modelled items of equipment that are known to be unavailable in line with the scenarios described in Article 3; d. the topology of the IGM is updated to reflect remedial actions decided on the basis of the methodologies pursuant to Article 76(1)(b) of Regulation 2017/1485 as well as other topological remedial actions if applicable;
475 476 477 478 479 480 481 482 483 484 485 486 487 488 489	1.	 Topology When building its IGM, each TSO shall ensure that a. the IGM indicates the switched state, either open or closed, of all modelled switching devices; b. the IGM indicates the tap position of all modelled power transformers with tap changers including phase-shifting transformers; c. the topology of the IGM reflects the planned or forced unavailability of modelled items of equipment that are known to be unavailable in line with the scenarios described in Article 3; d. the topology of the IGM is updated to reflect remedial actions decided on the basis of the methodologies pursuant to Article 76(1)(b) of Regulation 2017/1485 as well as other topological remedial actions if applicable; e. taking into account c) and d), the topology of the IGM reflects the best forecast
475 476 477 478 479 480 481 482 483 484 485 486 485 486 487 488 489 490	1.	 Topology When building its IGM, each TSO shall ensure that a. the IGM indicates the switched state, either open or closed, of all modelled switching devices; b. the IGM indicates the tap position of all modelled power transformers with tap changers including phase-shifting transformers; c. the topology of the IGM reflects the planned or forced unavailability of modelled items of equipment that are known to be unavailable in line with the scenarios described in Article 3; d. the topology of the IGM is updated to reflect remedial actions decided on the basis of the methodologies pursuant to Article 76(1)(b) of Regulation 2017/1485 as well as other topological remedial actions if applicable; e. taking into account c) and d), the topology of the IGM reflects the best forecast operational situation;
475 476 477 478 479 480 481 482 483 484 485 486 485 486 487 488 489 490 491	1.	 Topology When building its IGM, each TSO shall ensure that a. the IGM indicates the switched state, either open or closed, of all modelled switching devices; b. the IGM indicates the tap position of all modelled power transformers with tap changers including phase-shifting transformers; c. the topology of the IGM reflects the planned or forced unavailability of modelled items of equipment that are known to be unavailable in line with the scenarios described in Article 3; d. the topology of the IGM is updated to reflect remedial actions decided on the basis of the methodologies pursuant to Article 76(1)(b) of Regulation 2017/1485 as well as other topological remedial actions if applicable; e. taking into account c) and d), the topology of the IGM reflects the best forecast operational situation; f. the details of modelling and the connectivity status of interconnectors and tie-lines to other
475 476 477 478 479 480 481 482 483 484 485 486 487 488 489 490 491 492	1.	 Topology When building its IGM, each TSO shall ensure that a. the IGM indicates the switched state, either open or closed, of all modelled switching devices; b. the IGM indicates the tap position of all modelled power transformers with tap changers including phase-shifting transformers; c. the topology of the IGM reflects the planned or forced unavailability of modelled items of equipment that are known to be unavailable in line with the scenarios described in Article 3; d. the topology of the IGM is updated to reflect remedial actions decided on the basis of the methodologies pursuant to Article 76(1)(b) of Regulation 2017/1485 as well as other topological remedial actions if applicable; e. taking into account c) and d), the topology of the IGM reflects the best forecast operational situation; f. the details of modelling and the connectivity status of interconnectors and tie-lines to other TSOs are consistent with the IGMs of the relevant neighbouring TSOs;
475 476 477 478 479 480 481 482 483 484 485 486 487 488 489 490 491 492 493	1.	 Topology When building its IGM, each TSO shall ensure that a. the IGM indicates the switched state, either open or closed, of all modelled switching devices; b. the IGM indicates the tap position of all modelled power transformers with tap changers including phase-shifting transformers; c. the topology of the IGM reflects the planned or forced unavailability of modelled items of equipment that are known to be unavailable in line with the scenarios described in Article 3; d. the topology of the IGM is updated to reflect remedial actions decided on the basis of the methodologies pursuant to Article 76(1)(b) of Regulation 2017/1485 as well as other topological remedial actions if applicable; e. taking into account c) and d), the topology of the IGM reflects the best forecast operational situation; f. the details of modelling and the connectivity status of interconnectors and tie-lines to other TSOs are consistent with the IGMs of the relevant neighbouring TSOs; g. the topology of all IGMs created for intraday purposes shall reflect the forced unavailability
475 476 477 478 479 480 481 482 483 484 485 486 487 488 489 490 491 492 493 494	1.	 Topology When building its IGM, each TSO shall ensure that a. the IGM indicates the switched state, either open or closed, of all modelled switching devices; b. the IGM indicates the tap position of all modelled power transformers with tap changers including phase-shifting transformers; c. the topology of the IGM reflects the planned or forced unavailability of modelled items of equipment that are known to be unavailable in line with the scenarios described in Article 3; d. the topology of the IGM is updated to reflect remedial actions decided on the basis of the methodologies pursuant to Article 76(1)(b) of Regulation 2017/1485 as well as other topological remedial actions if applicable; e. taking into account c) and d), the topology of the IGM reflects the best forecast operational situation; f. the details of modelling and the connectivity status of interconnectors and tie-lines to other TSOs are consistent with the IGMs of the relevant neighbouring TSOs; g. the topology of all IGMs created for intraday purposes shall reflect the forced unavailability

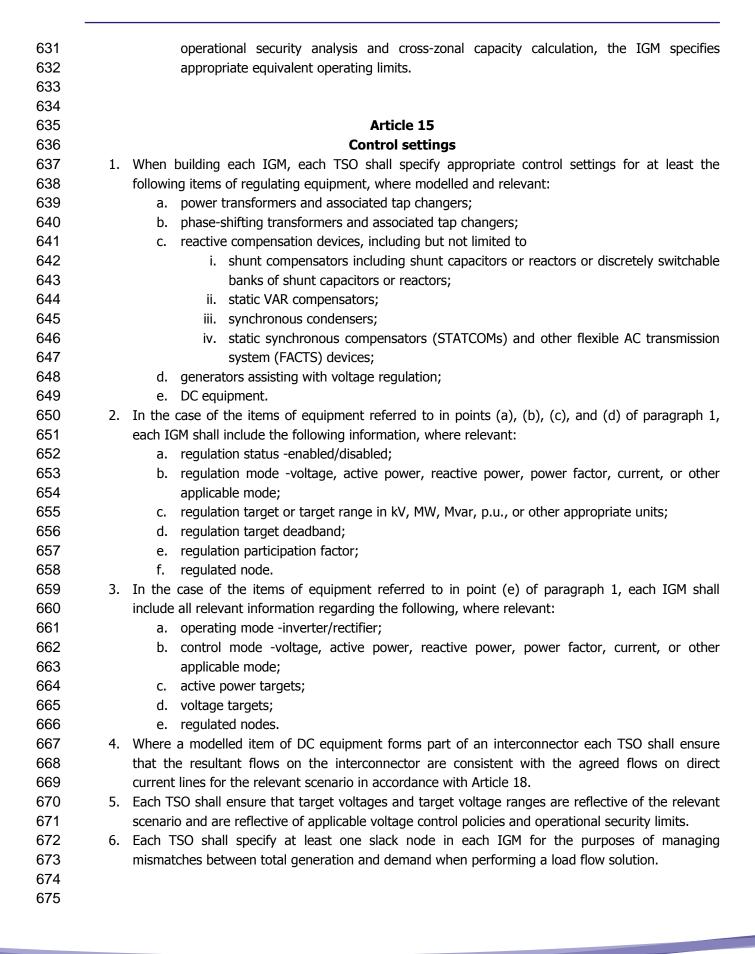


	Article 13
	Energy injections and loads
1.	When building its IGM, each TSO shall respect the following general principles with respect t
	energy injections and loads:
	a. For the energy injections pattern
	i. the IGM specifies an active and reactive power injection for each modelled ir
	service generation unit including synchronous condensers and pumps and this i
	applicable for each generation unit whether modelled in detail on an individual o
	composite basis or modelled as an aggregate;
	ii. the specified active and reactive power injection for each modelled generation un
	is consistent with the specified maximum and minimum active and reactive powe
	limits and/or applicable reactive capability curve;
	iii. active power injections associated with generation within the IGM shall b
	consistent with relevant remedial actions in accordance with Article $76(1)(b)$ of
	Regulation 2017/1485 and other measures required to maintain the system with
	applicable operational security limits including but not limited to provision of
	sufficient upward and downward active power reserves as required for th
	purposes of frequency management;
	b. For the load pattern
	i. the IGM specifies an active and reactive power withdrawal for each modelled in
	service load and pump;
	ii. the sum of the active modelled load power withdrawals of modelled in-service
_	loads and pumps shall match the total load of the considered scenario.
2.	When building its IGM, each TSO shall respect the following principles with respect to energy
	injections:
	a. in order to establish the injection pattern for the relevant scenario, the TSO shall scale of
	otherwise individually modify the active power injections associated with the modelle
	generation units;
	b. for generation units modelled in detail, the availability status shall take into account the following in line with the scenarios described in Article 2:
	following in line with the scenarios described in Article 3:
	i. outage plans; ii. testing profiles;
	iii. scheduled unavailability;iv. any active power capacity restrictions;
	c. for dispatchable generation units modelled in detail, the modelled dispatch pattern sha
	take into account the following in line with the scenarios described in Article 3:
	i. for all scenarios
	1. the availability status;
	 the applicable priority dispatch policies and agreements;
	ii. for year-ahead models, the best forecast dispatch based upon a selection of th
	following:
	1. the relevant current, historical or forecast commercial/market data;
	 a distinction between base load generation and marginal generation;
	 a distinction between base load generation and marginal generation, established generation shift keys, merit orders or participation factors;
	or established generation shirt keys, ment orders or participation ractors,

542	iii. for day-ahead and intraday models
543	1. the latest available market schedules;
544	d. for dispatchable generation units modelled as aggregates, the modelled dispatch pattern
545	shall take into account
546	i. for all scenarios the best forecast dispatch pattern based on a selection of the
547	following:
548	1. relevant current, historical or forecast commercial/market data;
549	2. distinction between base load generation and marginal generation;
550	 astruction between base load generation and marginal generation; established generation shift keys, merit orders or participation factors;
551	4. data on generation capacity of generation units modelled as aggregates,
552	separated by primary energy sources and separated from load, and
553	managed by an aggregator whose data are used in regional operational
554	security analysis broken down by sub-stations of the equivalent model or
555	the sub-stations to which the corresponding parts of the grid are
556	connected;
550 557	5. any other relevant information;
558	e. for all scenarios, for intermittent generation units modelled in detail, the modelled dispatch
559	pattern shall take into account the availability status in line with the scenarios described in
560	Article 3;
560 561	f. for all intermittent generation units whether modelled in detail or modelled as aggregates,
562	the modelled dispatch pattern shall take into account in line with the scenarios described in
563	Article 3
564	i. for year-ahead models the most appropriate forecast in line with the scenarios
565	developed pursuant to Article 65(1) of Regulation 2017/1485;
566 566	ii. for day-ahead and intraday models the latest forecast of intermittent generation
567	derived from meteorological forecasts;
568	3. When building its IGM, each TSO shall respect the following principles with respect to loads:
569	a. in order to establish the load pattern, the TSO shall scale or otherwise individually modify
505 570	the nodal active and reactive power withdrawals associated with modelled loads and
570	pumps;
572	b. for all scenarios this shall be based upon a selection of the following:
573	i. representative historical reference data for the relevant season, day, time, and
573 574	other relevant data;
575	ii. SCADA and/or metered data;
576	iii. state estimated data;
577	iv. statistical analysis or forecast data;
578	v. distinction between conforming and non-conforming load;
570 579	vi. planned outages at least for loads modelled in detail;
580	vii. for loads modelled in detail maximum active power consumption and
580 581	characteristics of reactive power control, where installed as well as maximum and
582	minimum active power available for demand response and the maximum and
582 583	minimum duration of any potential usage of this power for demand response;
583 584	
585	viii. for loads modelled as aggregates and managed by an aggregator whose data are used in regional operational security analysis, aggregates of maximum and
565 586	minimum active power available for demand response, separated from generation,
500	minimum active power available for demand response, separated from generation,

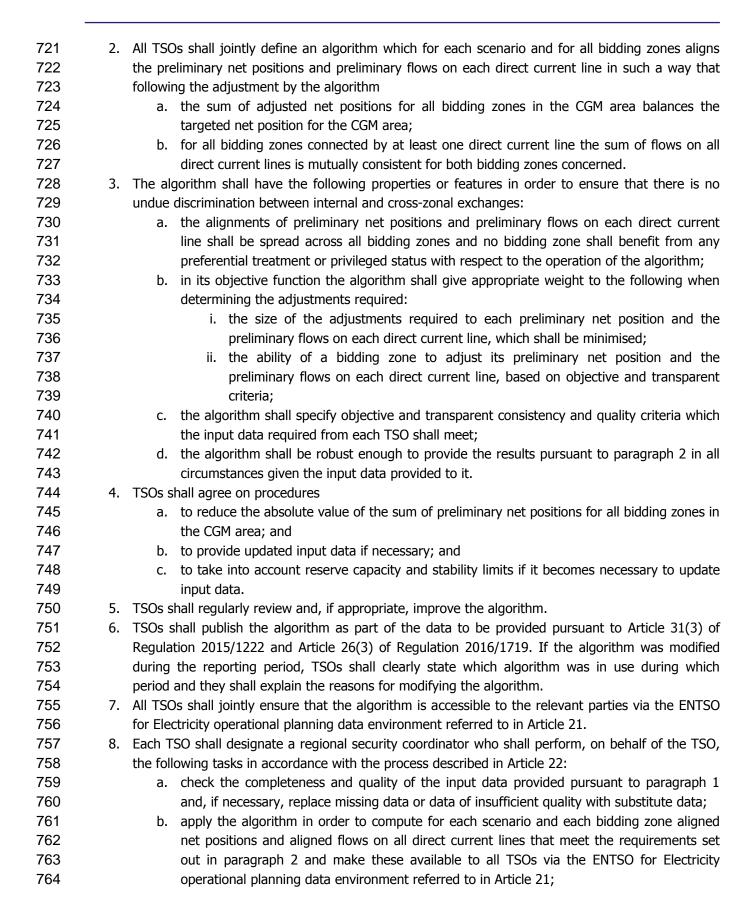


587 588 590 591 592 593 594 595 596 597 598		 and the maximum and minimum duration of any potential usage of this power for demand response managed by the aggregator in the corresponding parts of the grid broken down by sub-stations of the equivalent model or the sub-stations to which the corresponding parts of the grid are connected; ix. for loads modelled as aggregates and managed by an aggregator whose data are used in regional operational security analysis, a forecast of unrestricted active power available for demand response and any planned demand response; x. for day-ahead and intraday models, for loads modelled in detail the IGM shall reflect the scheduled active and forecast reactive consumption; xi. any other relevant information.
599		Article 14
600		Monitoring
601	1.	When building each IGM, each TSO shall respect the rules set out in this Article with respect to
602		operational security limits for all modelled grid elements.
603	2.	For each scenario all operational limits shall be consistent with operational conditions including but
604		not limited to the season and other relevant environmental and meteorological factors.
605	3.	For each scenario, each TSO shall ensure that
606		a. the IGM specifies, for each explicitly modelled transmission line, cable, transformer and
607		relevant item of DC equipment, either
608		i. a PATL if the rating does not depend upon meteorological conditions or the pre-
609		fault loading; or
610		ii. the best forecast rating if the rating is dependent upon meteorological conditions
611		or the pre-fault loading;
612		b. the IGM specifies, for the relevant assets, one or more TATLs, reflective of the
613		corresponding season and based on the applicable PATL, for each explicitly modelled
614		transmission line, cable, transformer and relevant item of DC equipment;
615		c. the IGM specifies a TATL duration for all items of transmission equipment for which a TATL
616		is specified, for each TATL specified;
617		d. the IGM specifies a tripping current for each relevant item of explicitly modelled
618		transmission equipment, if applicable;
619		e. the IGM appropriately reflects the maximum and minimum acceptable voltages at each
620		nominal voltage level, as per relevant locally applicable codes, standards, licences, policies
621		and agreements;
622		f. operational security limits that apply to interconnectors and tie-lines to other TSOs are
623		consistent with those specified in the IGMs of the relevant neighbouring TSOs;
624		 operational security limits specified in the IGM are mutually consistent;
625		h. the IGM specifies artificial PATL and TATL limits on relevant individual items or groups of
626		items of modelled transmission equipment in order to incorporate local transmission
627		constraints that are not associated with steady state thermal or voltage security including
628		constraints associated with transient or voltage stability;
629		i. for all equivalent models of transmission equipment and for modelled items of equipment
630		not operated by the TSO, including distribution networks, that are relevant with respect to





676		Article 16
677		Assumptions on adjacent grids
678	1.	When building each IGM each TSO shall update the operational assumptions with respect to
679		adjacent grids with the most reliable set of estimations practicable. Following the successful
680		completion of the checks described in Article 4(5)(h), the equivalent models of the adjacent grids
681		shall be removed and replaced with equivalent injections at the relevant boundary points.
682	2.	For each IGM the sum of injections at boundary points shall be equal to the corresponding net
683		position.
684		
685		
686		Article 17
687		Associated information
688	1.	In order to make it possible to apply rules to change the characteristics of IGMs during relevant
689		business processes, each TSO shall make the following information available to all TSOs via the
690		ENTSO for Electricity operational planning data environment referred to in Article 21:
691		a. generation shift keys.
692		
693		
694		Article 18
695		Net positions and flows on direct current lines
696	1.	For all scenarios for the year-ahead IGMs pursuant to Article 3, each TSO shall follow the CGM
697	_	alignment procedure described in Article 19.
698	2.	For all scenarios for the day-ahead and intraday IGMs pursuant to Article 3,
699		a. the best forecast of the net position for each bidding zone and of the flow on each direct
700		current line shall be based on verified matched scheduled exchanges;
701		b. each TSO shall share with all other TSOs the net position for its bidding zone(s) and the
702		values for the flow on each direct current line used in its IGM via the ENTSO for Electricity
703		operational planning data environment described in Article 21 in accordance with the CGM
704	2	process described in Article 22.
705	3.	For all scenarios pursuant to Article 3 in case of bidding zones connected by more than one direct
706		current line, the TSOs concerned shall agree on consistent values for the flows on direct current
707		lines to be used in each TSO's IGM. These shall also be the values that the TSOs make available to
708		all other TSOs.
709		
710 711		Article 19
712		
712	1	CGM alignment
713	1.	For each scenario for the year-ahead models pursuant to Article 3, each TSO shall prepare and share with all other TSOs via the ENTSO for Electricity operational planning data environment
714		referred to in Article 21 in accordance with the CGM process description set out in Article 22 its
716		best forecast of
717		a. the net position for its bidding zone, being its preliminary net position;
718		b. the flow on each direct current line connected to its bidding zone being the preliminary
719		flows on each direct current line;
720		c. any other input data required by the algorithm pursuant to paragraph 2.
120		c. any other input data required by the algorithm parsuant to paragraph 2.



765		c. ensure that the results obtained are consistent with those obtained by all other regional
766		security coordinators (if any).
767	9.	Pursuant to Article 4(5)(f), each TSO shall ensure that its IGM is consistent with the aligned net
768		position and aligned flows on direct current lines provided by the regional security coordinator.
769		
770		
771		Article 20
772		Common Grid Model
773	1.	In accordance with Article 77(1)(a) of Regulation 2017/1485 each TSO shall designate a regional
774		security coordinator who shall perform, on behalf of the TSO, the following tasks according to the
775		process described in Article 22:
776		a. check the consistency of the IGMs provided by the TSO against the quality criteria defined
777		pursuant to Article 23;
778		b. if an IGM fails the quality check referred to in (a), either obtain a new IGM of sufficient
779		quality from the TSO responsible or substitute an alternative IGM in accordance with the
780		substitution rules referred to in paragraph 4 and make this validated IGM available via the
781		ENTSO for Electricity operational planning data environment referred to in Article 21;
782		c. apply the requirements pursuant to paragraph 2 in order to merge all IGMs into a CGM
783		pursuant to Article 79 of Regulation 2017/1485 and make the resulting CGMs available to
784		all TSOs via the ENTSO for Electricity operational planning data environment referred to in
785		Article 21;
786		d. ensure that each CGM created is consistent with those obtained by all other regional
787		security coordinators (if any);
788		e. identify violations of operational security limits in the CGM;
789		f. obtain from the TSOs concerned IGMs updated in the light of the remedial actions agreed
790		if applicable and repeat steps (a) to (e) as required;
791		g. validate the resulting CGM by checking that it is consistent with those obtained by all other
792		regional security coordinators (if any) and make it available via the ENTSO for Electricity
793		operational planning data environment referred to in Article 21.
794	2.	All TSOs shall jointly define the requirements applicable to the regional security coordinators and
795		the merging process in accordance with Article 23.
796	3.	Each regional security coordinator shall meet the requirements referred to in paragraph 2 and shall
797		implement the requirements applicable to the merging process referred to in paragraph 2.
798	4.	All TSOs shall jointly define substitution rules applicable to IGMs that do not meet the quality
799		criteria set out in Article 23.
800	5.	Each TSO shall provide the data required by the substitution rules referred to in paragraph 4 via
801		the ENTSO for Electricity operational planning data environment referred to in Article 21.
802		
803		
804		Article 21
805		ENTSO for Electricity operational planning data environment
806	1.	All TSOs shall delegate the task of implementing and administering a joint ENTSO for Electricity
807		operational planning data environment that provides at least the services described in paragraph 2
808		in accordance with Article 114 of Regulation 2017/1485.

852		followir	ng steps:
851	1.		preparing year-ahead CGMs, all TSOs and regional security coordinators shall complete the
850			CGM process
849			Article 22
848			
847			
846			i. generation shift keys.
845			for Electricity operational planning data environment:
844		١.	the following items of information and/or data shall be available to all TSOs via the ENTSO
843			available via the ENTSO for Electricity operational planning data environment;
842		k.	all information required with respect to boundary points pursuant to Article 7 shall be
841			the ENTSO for Electricity operational planning data environment;
840		j.	all regional security coordinators shall be able to make the CGM available to all TSOs via
839			necessary;
838			information on the quality status of submitted IGMs including substitutions that were
837		i.	the ENTSO for Electricity operational planning data environment shall be able to provide
836			environment;
835			Article 20(5) shall be available via the ENTSO for Electricity operational planning data
834		h.	for each TSO and each scenario, all data required by the substitution rules referred to in
833			Electricity operational planning data environment;
832		g.	each TSO shall be able to make all its IGMs available to all TSOs via the ENTSO for
831			all TSOs via the ENTSO for Electricity operational planning data environment;
830		f.	each TSO shall be able to make associated information specified in Article 17 available to
829			operational planning data environment;
828			information on scheduled exchanges to be available from the ENTSO for Electricity
827		e.	the ENTSO for Electricity operational planning data environment shall allow all relevant
826			in its IGM pursuant to the CGM process described in Article 22;
825			position for its bidding zone(s) and the values for the flow on each direct current line used
824			operational planning data environment in order to share with all other TSOs the net
823		d.	day-ahead and intraday models - each TSO shall be able to use the ENTSO for Electricity
822			available to all TSOs via the ENTSO for Electricity operational planning data environment;
821			aligned flows on direct current lines that meet the requirements set out in Article 19(2)
820		c.	the regional security coordinator(s) shall be able to make the aligned net positions and
819			operational planning data environment;
818		b.	the algorithm pursuant to Article 19(2) shall be accessible via the ENTSO for Electricity
817			iii. any other input data required by the algorithm further to Article 19(2);
816			preliminary flows on each direct current line;
815			ii. the flow on each direct current line connected to its bidding zone comprising the
814			i. the net position for its bidding zone, comprising its preliminary net position;
813			process described in Article 22 its best forecast of
812		u.	planning data environment in order to share with all other TSOs pursuant to the CGM
811		•	year-ahead models - each TSO shall be able to use the ENTSO for Electricity operational
810			rocess in the following ways and it shall have all the features required to this end:
809	2.	The EN	ITSO for Electricity operational planning data environment shall at a minimum support the



853 854 855 856	a.	by 15 July plus three business days of the year preceding the year of delivery, each TSO shall make preliminary net positions, preliminary flows on direct current lines as well as any other input data required for the CGM alignment process available to all TSOs via the ENTSO for Electricity operational planning data environment referred to in Article 21;
857	h	by 15 July plus five business days of the year preceding the year of delivery, the regional
858	0.	security coordinator(s) shall check the completeness and quality of the input data provided
859		pursuant to Article 19(1) and, if necessary, replace missing data or data of insufficient
860		quality with substitute data;
861	c	by 15 July plus six business days of the year preceding the year of delivery, the regional
862	С.	security coordinator(s) shall apply the algorithm in order to compute for each scenario and
863		each bidding zone aligned net positions and aligned flows on direct current lines that meet
864		the requirements set out in Article 19(2);
865	Ь	by 15 July plus nine business days of the year preceding the year of delivery, the regional
866	u.	security coordinator(s) shall make these aligned net positions and aligned flows on direct
867		current lines available to all TSOs via the ENTSO for Electricity operational planning data
868		environment referred to in Article 21;
869	e.	
870	0.	operational planning data environment pursuant to Article 21; pursuant to Article 4(5)(f)
871		the TSO shall ensure that its IGM is consistent with the aligned net position and aligned
872		flows on direct current lines provided by the regional security coordinator(s);
873	f.	
874	••	i. check the consistency of the IGM provided by the TSO against the quality criteria
875		defined pursuant to Article 23;
876		ii. if an IGM fails the quality check referred to in (i), either obtain a new IGM of
877		sufficient quality from the TSO responsible or substitute an alternative IGM in
878		accordance with the substitution rules referred to in Article 20(4) and make this
879		validated IGM available via the ENTSO for Electricity operational planning data
880		environment referred to in Article 21;
881	q.	by 01 September plus ten business days the TSO's regional security coordinator shall
882	5	i. apply the requirements pursuant to Article 20(3) in order to merge all IGMs into a
883		CGM pursuant to Article 79(5) of Regulation 2017/1485 and make the resulting
884		CGMs available to all relevant parties via the ENTSO for Electricity operational
885		planning data environment referred to in Article 21;
886		ii. validate each CGM obtained and ensure it is consistent with those obtained by all
887		other regional security coordinators (if any).
	. Pursua	ant to Article 68(1) of Regulation 2017/1485, where applicable TSOs shall send updated
889		s up until the cut-off date of 01 September of each year and pursuant to Article 68(2) of
890	Regula	ation 2017/1485 regional security coordinators shall prepare updated CGMs until the cut-off
891	-	f 01 September plus ten business days of each year.
892 3		eadlines set out in paragraph 1 apply to the preparation of a year-ahead CGM covering a full
893		ar year beginning on 01 January and ending on 31 December. Where the target time horizon
894		e year-ahead CGM differs from this, the deadlines shall shift accordingly. All TSOs may jointly
895		to shorten the deadlines in such a way that less time is allowed for the completion of one or
896	more of	of the tasks listed in paragraph 1.

907

908

909

910

911

912

913

918

919

920

921

922

923

924

925 926

936

937

938

939

940

941

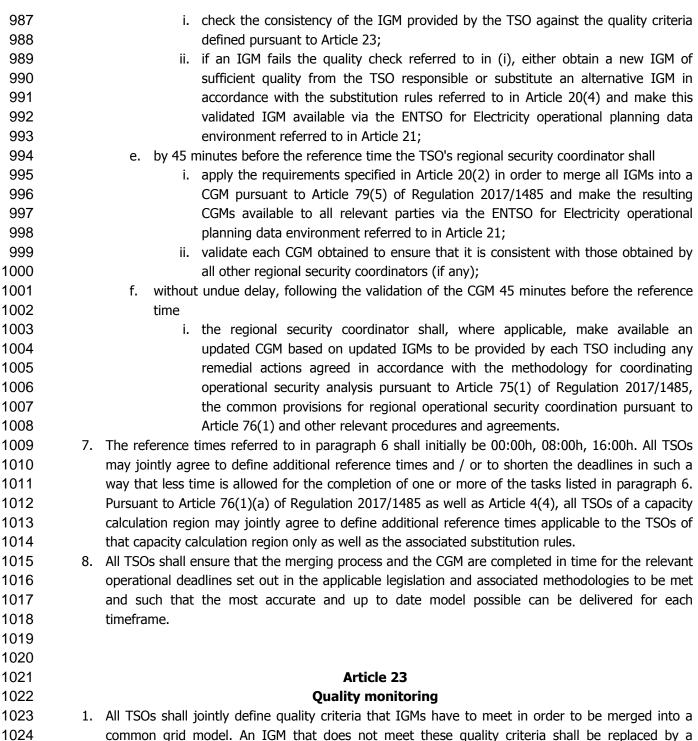


897 4. To is defined as that point in the day-ahead CGM process at which each TSO needs to have 898 submitted its IGMs for the following day in order for the CGM process to advance in a timely 899 manner given all the subsequent steps in the process. T3 is defined as that point in the day-ahead 900 CGM process at which a CGM based on at least one full iteration; i.e., based upon a set of IGMs 901 updated in the light of a preceding version of the CGM; has to be available in order to allow for the 902 completion of all subsequent steps in the process in a timely manner. T5 is defined as that point in 903 the day-ahead CGM process at which all findings and decisions based on the coordinated security 904 analysis building on the CGM have been consolidated and communicated and the process ends. 905 When preparing day-ahead CGMs, all TSOs and regional security coordinators shall complete the 906 following steps:

- a. by time T0 minus 95 minutes on the day before the day of delivery each TSO shall make its net position and flows on direct current lines for each day-ahead scenario available via the ENTSO for Electricity operational planning data environment referred to in Article 21. These net positions and flows on direct current lines shall reflect cross-zonal exchanges as of time T0 minus 120 minutes. TSOs in bidding zones where the cross-zonal intraday market for the following day opens before time T0 minus 90 minutes shall use the data as of time T0 minus 120 minutes;
- 914b. by time T0 minus 90 minutes on the day before the day of delivery aligned net positions915and flows on direct current lines for each day-ahead scenario shall be available to all TSOs916via the ENTSO for Electricity operational planning data environment referred to in Article91721.
 - c. immediately after time T0 minus 15 minutes on the day before the day of delivery updated net positions and flows on direct current lines for each day-ahead scenario shall be made available to all TSOs via the ENTSO for Electricity operational planning data environment referred to in Article 21 by those TSOs whose net positions and flows on direct current lines change relative to the values established at T0 minus 120 minutes due to preventive remedial actions activated by these TSOs. The updated net positions and flows on direct current lines shall reflect cross-zonal exchanges as of T0 minus 120 minutes as well as TSO-TSO transactions entered into between that time and T0 minus 20 minutes for the purpose of activating preventive remedial actions.
- 927d. by time T0 minus 10 minutes on the day before the day of delivery updated aligned net928positions and flows on direct current lines for each day-ahead scenario shall be available to929all TSOs via the ENTSO for Electricity operational planning data environment referred to in930Article 21.
- 931
 932
 932
 933
 934
 935
 935
 934
 935
 935
 935
 935
 935
 935
 936
 937
 938
 939
 939
 939
 939
 930
 930
 931
 931
 931
 932
 932
 933
 935
 935
 935
 935
 935
 935
 935
 935
 935
 936
 937
 937
 938
 938
 939
 939
 939
 939
 939
 939
 930
 930
 931
 931
 931
 931
 932
 932
 935
 935
 935
 935
 935
 935
 935
 935
 935
 935
 935
 935
 935
 935
 935
 935
 935
 935
 935
 935
 935
 935
 935
 935
 935
 935
 935
 935
 935
 935
 935
 935
 935
 935
 935
 935
 935
 935
 935
 935
 935
 935
 935
 935
 935
 935
 935
 935
 935
 935
 935
 935
 935
 935
 935
 935
 935
 935
 935
 935
 935
 935
 935
 935
 935
 935
 935
 935
 935
 935
 935
 935
 935
 935
 935
 935
 935
 935
 935
 935
 935
 935
 935
 935
 935
 935
 935
 935
 935
 935
 935
 935
 935
 935
 935
 935
 935
 935
 935
 935
 - f. by time T0 plus 50 minutes on the day before the day of delivery the TSO's regional security coordinator shall
 - i. check the consistency of the IGM provided by the TSO against the quality criteria defined pursuant to Article 23;
 - ii. if an IGM fails the quality check referred to in (i), either obtain a new IGM of sufficient quality from the TSO responsible or substitute an alternative IGM in



942		accordance with the substitution rules referred to in Article 20(4) and make this
943		validated IGM available via the ENTSO for Electricity operational planning data
944		environment referred to in Article 21;
945		g. by time T0 plus 60 minutes on the day before the day of delivery the TSO's regional
946		security coordinator shall
947		i. apply the requirements specified in Article 20(2) in order to merge all IGMs into a
948		CGM pursuant to Article 79(5) of Regulation 2017/1485 and make the resulting
949		CGMs available to all relevant parties via the ENTSO for Electricity operational
950		planning data environment referred to in Article 21;
951		ii. validate each CGM obtained to ensure that it is consistent with those obtained by
952		all other regional security coordinators (if any);
953		h. following the validation of the CGM at time T0 plus 60 minutes on the day before the day
954		of delivery
955		i. TSOs and regional security coordinators shall carry out coordinated operational
956		security analyses as required by the methodology for coordinating operational
957		security analysis pursuant to Article 75(1) of Regulation 2017/1485, the common
958		provisions for regional operational security coordination pursuant to Article 76(1)
959		and other relevant procedures and agreements;
960		ii. the regional security coordinator shall, where applicable, make available an
961		updated CGM including any remedial actions agreed by time T3;
962		i. the process shall be repeated between time T0 and time T5 as required by the
963		methodology for coordinating operational security analysis pursuant to Article 75(1) of
964		Regulation 2017/1485.
965	5.	All TSOs shall jointly define times T0 and T3 and T5 in accordance with the methodology for
966		coordinating operational security analysis pursuant to Article 75(1) of Regulation 2017/1485 and
967		publish these times on the ENTSO-E website. All TSOs may jointly agree to shorten the deadlines in
968		such a way that less time is allowed for the completion of one or more of the tasks listed in
969		paragraph 4.
970	6.	When preparing intraday CGMs, all TSOs and regional security coordinators shall complete the
971		following steps:
972		a. by 1 hour 35 minutes before the reference time each TSO shall make its net position and
973		flows on direct current lines for each intraday scenario available to all TSOs via the ENTSO
974		for Electricity operational planning data environment referred to in Article 21. These net
975		positions and flows on direct current lines shall reflect cross-zonal exchanges as of the
976		reference time minus 2 hours;
977		b. by 1 hour 30 minutes before the reference time aligned net positions and flows on direct
978		current lines for each TSO and for each intraday scenario shall be available to all TSOs via
979		the ENTSO for Electricity operational planning data environment referred to in Article 21;
980		c. by 1 hour before the reference time each TSO shall make its IGM for each market time unit
981		between the reference time and the time eight hours later than the reference time
982		available via the ENTSO for Electricity operational planning data environment in accordance
983		with Article 21; pursuant to Article 4(5)(f) the TSO shall ensure that its IGM is consistent
984		with the scheduled exchanges referred to in Article 22(6)(b) as well as agreed remedial
985		actions determined in the previous time-frame;
986		d. by 55 minutes before the reference time the TSO's regional security coordinator shall



- common grid model. An IGM that does not meet these quality criteria shall be replaced by a substitute IGM.2. All TSOs shall jointly define quality criteria that CGMs have to meet before they can be made
- available via the ENTSO for Electricity operational planning data environment.

1025

1026

1027

10283. All TSOs shall jointly define criteria that the preliminary net positions and preliminary flows on
direct current lines as well as the other input data required for the CGM alignment process
pursuant to Article 19 have to meet. Data sets that do not meet these criteria shall be replaced by
substitute data.



1032 4. All TSOs shall jointly define quality indicators that make it possible to assess all stages of the CGM process including, in particular, the CGM alignment process described in Article 19. They shall 1033 1034 monitor these quality indicators and publish the indicators and the results of the monitoring as part 1035 of the data to be provided pursuant to Article 31(3) of Regulation 2015/1222 as well as Article 1036 26(3) of Regulation 2016/1719. 1037 1038 1039 Article 24 **Timescale for implementation** 1040 1041 1. Upon approval of the present methodology each TSO shall publish it on the internet in accordance 1042 with Article 8(1) of Regulation 2017/1485. 1043 2. All TSOs shall jointly develop a governance framework for the ENTSO for Electricity operational 1044 planning data environment referred to in Article 21 which shall at a minimum address the topics of ownership, hosting, cost allocation, licensing requirements, and operational responsibility. This 1045 1046 governance framework shall be prepared in a manner timely enough to allow all TSOs to meet the 1047 deadline set out in paragraph 3. 1048 3. By three months after the approval of the common grid model methodology submitted pursuant to 1049 Articles 67(1) and 70(1) of Regulation 2017/1485 all TSOs shall organise the process of merging 1050 the individual grid models by completing the following tasks: 1051 a. all TSOs shall jointly develop the governance framework referred to in paragraph 2; 1052 b. each TSO shall formalise the delegation agreement with the regional security coordinator 1053 referred to in Article 19; 1054 c. all TSOs shall jointly specify and develop the algorithm referenced in Article 19 and shall 1055 also specify the rules and process associated with the said algorithm. All TSOs will publish 1056 on the internet the specifications, rules and process associated with the algorithm 1057 referenced in Article 19; 1058 d. all TSOs shall jointly define the quality criteria and quality indicators referred to in Article 1059 23; 1060 e. all TSOs shall jointly formulate the requirements with respect to regional security 1061 coordinators and the merging process referred to in Article 20(2) as well as the substitution 1062 rules referred to in Article 20(4); 1063 each TSO shall formalise the delegation agreement with the regional security coordinator f. 1064 referred to in Article 20. 1065 4. By six months after the approval of the common grid model methodology submitted pursuant to 1066 Articles 67(1) and 70(1) of Regulation 2017/1485, the ENTSO for Electricity operational planning 1067 data environment referred to in Article 21 shall be operational. All TSOs and all regional security 1068 coordinators shall be connected to the ENTSO for Electricity operational planning data environment 1069 and shall be able to make use of all of its features as described in the present methodology. All 1070 TSOs shall jointly ensure that the CGM process is operational and available for use by all relevant 1071 parties. 1072 5. All TSOs shall jointly publish the available data related to quality monitoring on a yearly basis 1073 following the implementation of the OPDE. 1074 1075



1076Article 251077Language1078The reference language for this CGMM Proposal shall be English. For the avoidance of doubt, where TSOs1079need to translate this proposal into their national language(s), in the event of inconsistencies between the1080English version published by TSOs in accordance with Article 8(1) of Regulation 2017/1485 and any version1081in another language the relevant TSOs shall, in accordance with national legislation, provide the relevant1082national regulatory authorities with an updated translation of the proposal.